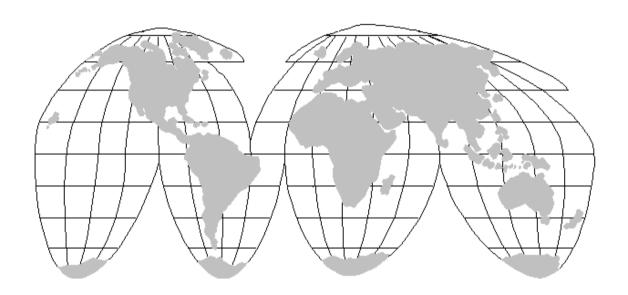


a member of the Texas State University System

INTERNATIONAL STUDENT STATISTICAL REPORT



Fall 2009

Prepared by the International Office Academic Affairs

Table of Contents

1	Intro	oduction	3
	1.1	Why Study at Texas State University - San Marcos?	3
	1.2	Who is an International Student?	
	1.3	Your Second Home - Texas State University San Marcos	4
	1.3.	·	
	1.3.	2 History	5
	1.3.	3 Colleges	5
	1.3.	4 Campus	5
	1.4	About International Office – Texas State	5
2	Fall	2009 Summary	7
	2.1	International Student Statistics 2002 - 2009	8
	2.2	Top Ten Countries by Number of International Students	10
	2.3	Student Statistics by Immigration Status Category and Nationality	
	2.3.	1 Cumulative GPA by International Status and Classification for Fall 2009	13
	2.3.	2 Statistics by Nationality	15
	2.4	Student Statistics Based on Academic College/TSIE	
	2.5	Top 5 Majors for International Students from Fall 2002 to Fall 2009	18
	2.5.	1 Fall 2002	18
	2.5.	2 Fall 2003	19
	2.5.	3 Fall 2004	20
	2.5.	4 Fall 2005	21
	2.5.		
	2.5.		
	2.5.		
	2.5.		
	Numb	er of International Graduate Students – Fall 2009	
	2.6	International Students statistics from Fall 2002 through Fall 2009	
	2.7	List of Top 10 Countries by Numbers of Students-Fall 2002 through Fall 2009	
	2.8	International Students statistics based on Academic Classification - Fall 2009	
	2.9	International Students Gender Breakdown - Fall 2009	
	2.10	International Students Residence Statistics - Fall 2009	
	2.11	Texas State International Student Trends: 2002 - 2009	31

1 Introduction

1.1 Why Study at Texas State University – San Marcos?

Texas State University – San Marcos is an international-student friendly institution. EducationUSA, which is a program of the U.S. Department of State Bureau of Educational and Cultural Affairs, has defined international-friendly institutions as institutions that "recognize that in an increasingly interdependent world there is educational value in having international students on the campus".

Texas State recognizes the value international students bring to our institution and it is committed to providing international students with an enriching education experience. The professional staff at the International Office maintains membership in appropriate international educational organizations and associations to be actively engaged in the many regulatory, educational, and cultural issues related to international students. Texas State also provides special programs for international students to assist them in achieving a successful transition into our University. Some of these programs include an international student orientation, a welcome social for new international students, and options for additional English instruction for non-native speakers.

Overall Texas State is a friendly campus that has a lot to offer international students: prestigious programs, beautiful parks and campus, artistic, cultural, political and athletic events, and a convenient location in close proximity to two of the most eclectic cities in Texas, Austin and San Antonio.

Here are some measures of excellence you will find here at Texas State

- Named U.S. News America's Best Colleges 2009
- The Princeton Review named Texas State an America's Best Value College for 2006-2007.
- Texas State business and mass communication students won their second National title at the American Advertising (AAF) 2005 National Student Advertising Competition (NSAC). Since 1990, the Texas State team has placed within the top four places eight times.
- Denise Smart, Dean of the McCoy College of Business Administration was named the most student-centered dean in a panel of Fortune 500 executives.
- The Mitte Laureate Scholarship is the largest four-year undergraduate scholarship offered by a public institution in the state of Texas.
- Texas State produces more teachers than any other college or university in Texas.
- The Criminal Justice Department is nationally recognized for its training program in hostage negotiation.
- Texas State is the only central Texas public university that offers a Bachelor's degree in Radiation Therapy.
- The Mitte Art-Technology-Physics building opened in the fall of 2003 and contains one of the first MicroFab Lab facilities in a U.S. academic institution.
- The Sound Technology Recording Program of the School of Music is the only four-year program in Texas and is also housed in a commercial recording studio.

1.2 Who is an International Student?

An international student is a student who enrolls in a U.S. academic program and whose status is non-immigrant. Common non-immigrant statuses are A-1, A-2, B1, B-2, E-1, E-2, F-1, F-2, H-1, H-4, J-1, J-2, L-1, L-2, M-1, R-1 and R-2. F-1 is the most common status used by international students. A student who has applied for or received permanent residency, refugee status or asylum in the U.S. is not considered to be an international student by the U.S. Citizenship & Immigration Services (USCIS).

1.3 Your Second Home - Texas State University San Marcos

Texas State's original mission was to prepare Texas public school teachers, especially those of the south central area of Texas. It became renowned for carrying out this mission, but today it does far more. Texas State currently offers programs in the College of Applied Arts, McCoy College of Business Administration, College of Education, College of Fine Arts and Communication, College of Health Professions, College of Liberal Arts, College of Science, and University College. The University College also oversees the undergraduate general education core curriculum and undergraduate advising as well as the freshman year experience. The Graduate College provides opportunities for continued intellectual growth through advanced and specialized education that develops leaders in the professions and in research. As Texas State's student population has grown—from 303 in 1903 to more than 30,803 in 2009—the campus, too, has expanded and today Texas State is the sixth largest public university in the state. Overlooking the campus and serving as a landmark since 1903 is Old Main, a red-gabled Victorian building restored to its original grandeur.

Texas State's 30,803 students choose from 101 bachelor's, 88 master's and nine doctoral degree programs offered by the following colleges: Applied Arts, McCoy College of Business Administration, Education, Fine Arts and Communication, Health Professions, Liberal Arts, Science, University College and the Graduate College.

Texas State students come from around the globe, and our student body is diverse. Thirty-five percent of Texas State students are ethnic minorities. In fact, Texas State is ranked 20th in the nation for the number of degrees we grant to Hispanic undergraduates. See the University Fact book for more information on our student body.

Texas State is also the lead institution of a multi-institution teaching center offering several programs in the greater north Austin area. There are 1,739 Texas State students enrolled at the Round Rock Higher Education Center (RRHEC).

1.3.1 Location

Texas State's main campus is in San Marcos, a growing community of 50,000 people that is about halfway between Austin and San Antonio. Located on the edge of the Texas Hill

Country, where black land prairies roll into beautiful hills, Texas State enjoys a setting that is unique among Texas universities.

The beauty of the crystal-clear San Marcos River and the stately cypress and pecan trees on the campus adds to the charm of the university's picturesque setting. Our location on the banks of the San Marcos River provides recreational activities for students throughout the year.



1.3.2 History

Authorized by the Texas Legislature in 1899, Southwest Texas State Normal School opened its doors in 1903. Over the years, the Legislature broadened the institution's scope and changed its name, in succession, to Normal College, Teachers College, College, and in 1969, University. Each name change reflects the university's growth from a small teacher preparation institution to a major multipurpose university. In 2003, the Texas Legislature passed legislation to change the name to Texas State University-San Marcos.

1.3.3 Colleges

The University offers programs in College of Applied Arts, McCoy College of Business Administration, College of Education, College of Fine Arts & Communication, College of Health Professions, College of Liberal Arts, and College of Science. In 1986 the University College was created to assure a broad general education for all students, regardless of major. In 1935 the Board of Regents authorized the formation of The Graduate College.

1.3.4 Campus

As the university's student population has grown - from 303 in 1903 to 30,803 in 2009 - the campus, too, has expanded, and today consists of a 456-acre main campus and 5,000 additional acres in recreational, instructional, farm and ranch land. Overlooking the campus and serving as a landmark since 1903 is Old Main, a red-gabled Victorian building restored to its original grandeur. In 1979, after adding a number of classroom buildings and residence halls, the university purchased the former San Marcos Baptist Academy adjacent to the original campus. In 1994 the 90-acre Aquarena Springs theme park, also adjacent to the main campus, was purchased. Campus facilities encourage a feeling that Texas State is a special place.

1.4 About International Office – Texas State

Assist the university in developing and maintaining an internationally diverse student body, faculty, and staff by:

- Contributing to the retention of non immigrant international students by serving as their advocates, by providing information and services to facilitate their academic and cultural adjustment and by maintaining compliance with related Department of Homeland Security (DHS) regulations.
- Contributing to the research and teaching mission of the university by assisting the Office of Faculty Records, departments and Human Resources with the employment of distinguished non immigrant faculty and staff and by maintaining compliance with associated government regulations.
- Promoting global awareness and perspective at the university by facilitating international agreements and by sponsoring international education month each November.

Robert M. Seese, Ed. D.
Director, International Office
Texas State University-San Marcos

Report compiled by

Laura Cano Amaya Coordinator, International Office Texas State University-San Marcos

Nidhi Modak Graduate Instructional Assistant, International Office Texas State University-San Marcos

2 Fall 2009 Summary

A total of 392 students from abroad, representing 77 countries, were students at Texas State University-San Marcos in the fall 2009 semester.

From the total number of 30,197 enrolled students, international students represented 1.28 % of the total student population.

International undergraduate students comprise 0.58% of the total undergraduate body, 145 from 26,001 total undergraduate students.

International graduate and professional students comprise 5.14% of the total graduate body, 216 from 4,196 total graduate students.

.

School Information: Texas State University -San Marcos					
Student Body: Coed	Calendar: Semester	Highest Offering: Post-doctoral research			

International Student Statistics: Fall 2009							
Undergraduates: 145	Graduates: 216	Other: 31*	Total: 392**				
			OPT: 48+				

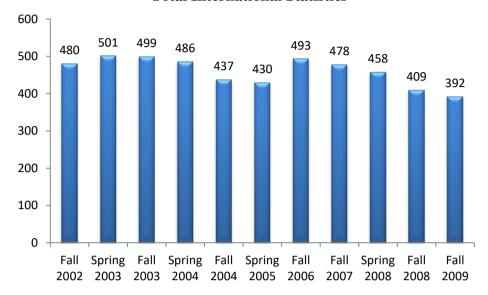
^{*}Others include intensive English students.

^{**} Total number of students excludes number of OPT students.

⁺ Participating in Optional Practical Training following completion of studies

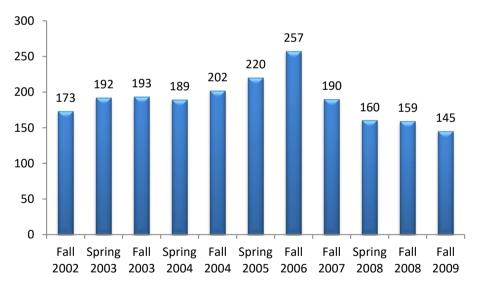
2.1 International Student Statistics 2002 – 2009

Total International Statistics

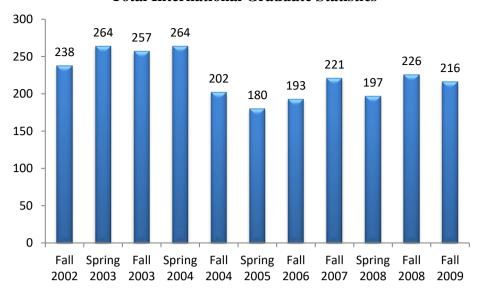


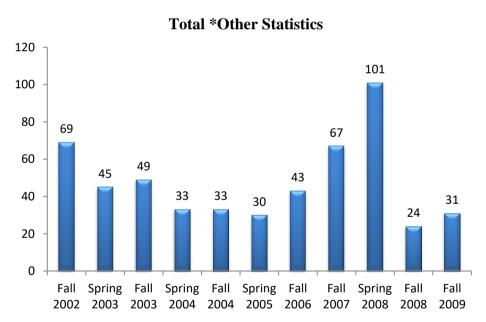
^{*} Fall 2007 and spring 2008 include OPT students.

Total International Undergraduate Statistics



Total International Graduate Statistics



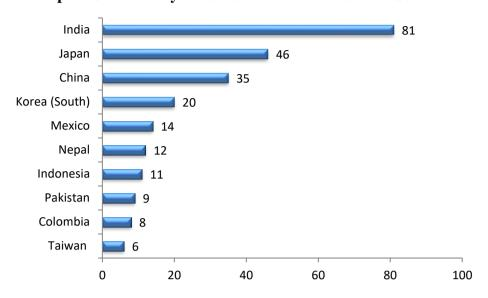


^{*}Others include intensive English students.

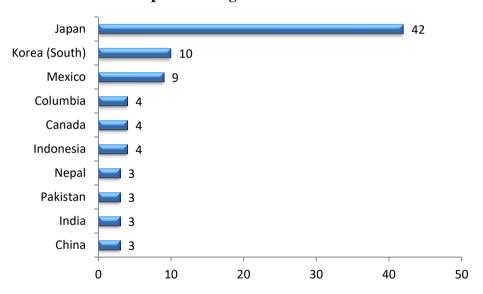
^{**}Fall 2007 and Spring 2008 include OPT students.

2.2 Top Ten Countries by Number of International Students for fall 2009

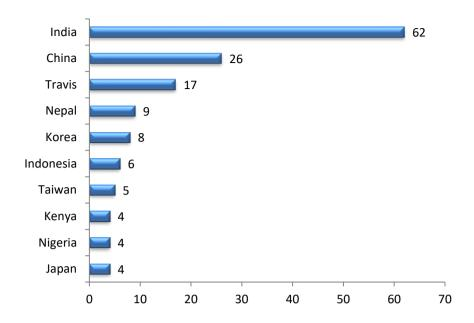
Top 10 Countries by Total Number of International Students



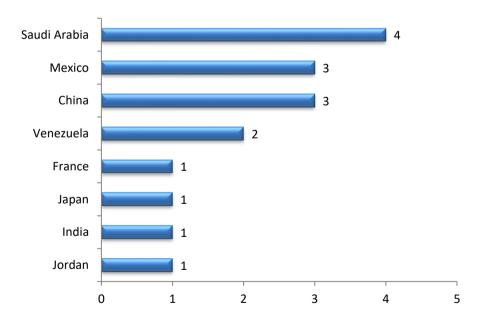
Top 10-Undergraduate Students



Top 10-Graduate Students

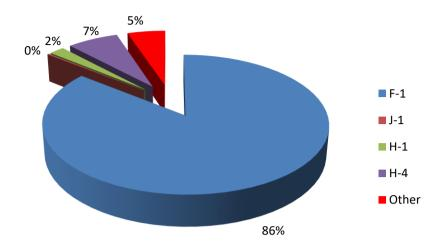


Top Countries by *Other Enrollment



^{*}Others include intensive English students.

2.3 Student Statistics by Immigration Status Category



International Students		Texas State Student Total*
392		30,803
336		
		30,411

^{**}Other includes A, J, L, K, R and TN.

	U.S.Citizens/Permanent Residents	International	Total
Undergraduates	25,856	145	26,001
Graduates	3,980	216	4,196

^{*}Source data from Office of the Vice President for Student Affairs

2.3.1 Cumulative GPA by International Status and Classification for Fall 2009

	International Cumulative GPA	Non-International Cumulative GPA
Freshman	3.18	2.54
Sophomore	2.76	2.77
Junior	3.00	2.83
Senior	3.22	2.91
Masters	3.49	3.63
Post-Bacc	3.33	3.40
Doctoral	3.88	3.83
Total	3.34	2.92
Undergrad Total	3.11	2.81
Note: International include	les F1, F2, H1, H4	

^{*}Source: GPXXSTIF and GPXXPEOF files of Texas State database.

Cumulative GPA Comparison of Graduate Students in Business Administration and Elsewhere by International Status and Classification for Fall 2009

		International Cumulative GPA	Non-International Cumulative GPA
McCoy College	Masters	3.58	3.44
of Business	Post-Bacc	•	3.02
Administration	Total	3.58	3.42
	Masters	3.46	3.65
Other Calleges	Post-Bacc	3.33	3.43
Other Colleges	Doctoral	3.88	3.83
	Total	3.50	3.65
	Masters	3.49	3.63
Total	Post-Bacc	3.33	3.40
Total	Doctoral	3.88	3.83
	Total	3.52	3.63
Note: International	includes F1,	F2, H1, H4	

^{*}Source: GPXXSTIF and GPXXPEOF files of Texas State database.

Comparison of Cumulative GPA of Graduate Students in Computer Science, Computer Info Systems and Elsewhere by International Status and Classification

		International Cumulative GPA	Non-International Cumulative GPA
Commutan	Masters	3.23	3.47
Computer Science	Post-Bacc	3.00	2.67
Science	Total	3.22	3.30
	Masters	3.65	3.63
Other	Post-Bacc	3.46	3.44
Departments	Doctoral	3.88	3.83
	Total	3.67	3.63
	Masters	3.49	3.63
Total	Post-Bacc	3.33	3.40
Total	Doctoral	3.88	3.83
	Total	3.52	3.63
Note: Internation	onal includes	F1, F2, H1, H4	

^{*}Source: GPXXSTIF and GPXXPEOF files of Texas State database.

2.3.2 Statistics by Nationality

	Country				
		Undergraduate	Graduate	TSIE	Total
1	Angola	2	1	1	4
2	Argentina	-	-	-	-
3	Australia	1	2	-	3
4	Azerbaijan	-	-	-	-
5	Bangladesh	1	2	-	3
6	Barbados	-	1	-	1
7	Belize (British Hond	1	-	ı	1
8	Bolivia	-	1	-	1
9	Bosnia and Herzegovina	-	1	1	1
10	Brazil	2	1	3	6
11	Cambodia	-	1	-	1
12	Cameroon	-	1	ı	3
13	Canada	4	-	-	4
14	Chile	1	1	1	2
15	China	3	31	1	35
16	Colombia	5	3	2	10
17	Costa Rica	-	2	-	2
18	Denmark	1	-	-	1
19	Ecuador	-	2	-	2
20	El Salvador	1	-	-	1
21	Ethiopia	-	1	-	1
22	France	2	-	-	2
23	Germany	2	1	-	3
24	Ghana	2	1	-	3
25	Hong Kong	-	1	-	1
26	India	3	75	3	81
27	Indonesia	4	7	-	11
28	Iran	-	-	-	-
29	Iraq	1	-	-	1
30	Israel	4	1	-	5
31	Italy	-	2	-	2
32	Jamaica	-	1	-	1
33	Japan	42	4	-	46
34	Jordan	-	2	1	3
35	Kazahkastan	-	-	-	-

36	Kenya	-	4	-	4
37	Korea (North)	-	-	-	1
38	Korea (South)	10	9	1	20
39	Kuwait	1	-	2	3
40	Latvia	1	-	-	1
41	Lebanon	-	1	-	1
42	Malaysia	2	1	-	3
43	Mexico	9	5	-	14
44	Moldova	-	-	-	-
45	Morocco	-	1	-	1
46	Nepal	3	9	-	12
47	Netherlands	2	1	-	3
48	Nicaragua	-	1	-	1
49	Niger	-	-	-	-
50	Nigeria	1	4	-	5
51	P R China	-	-	-	-
52	Pakistan	3	2	-	5
53	Panama	1	_	-	1
54	Peru	-	-	-	-
55	Portugal	-	1	-	1
56	Russia	2	1	-	3
57	Saint Kitts & Nevis	-	-	-	1
58	Saudi Arabia	-	2	2	4
59	Scotland	2	1	-	3
60	Senegal	1	_	-	1
61	Serbia	-	1	-	1
62	Slovenia	-	-	-	-
63	South Africa	1	-	-	1
64	Sri Lanka	1	3	-	4
65	St. Kitts and Nevis	-	-	-	-
66	Sweden	1	-	-	1
67	Switzerland	1	-	-	1
68	Taiwan	2	4	-	6
69	Thailand	-	-	-	-
70	Togo	-	-	-	-
71	Turkey	1	-	-	1
72	United Kingdom	2	3	-	5
73	Venezuela	1	2	2	5
74	Vietnam	3	-	1	4
75	Wales	1	3		4

76	Zambia	1	-	-	1	
77	Zimbabwe	-	1	-	1	
	Country not specified	7	10	12	15	
	Total	145	216	31	392	
	A total of 77 countries were represented					

2.4 Student Statistics Based on Academic College/TSIE

Academic Colleges/TSIE	Undergraduate	Graduate	TSIE	Total
College of Applied Arts	8	2	-	10
College of Business Admin.	26	46	-	72
College of Education	15	23	-	38
College of Fine Arts & Comm.	19	14	-	33
College of Health Professions	7	11	-	18
College of Liberal Arts	17	25	-	42
College of Science	37	95	-	132
University College / Undecided	16	-	_	16
Texas State Intensive English	-	-	31	31
Total	145	216	31	392

^{*}Source data from the office of Institutional Research.

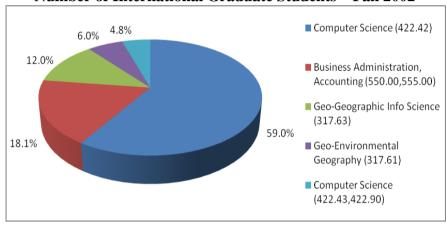
Note: Statistics include F1, F2, H1, H4. Discrepancy in the total number of students with previous data is related to the time the data was obtained for the report.

2.5 Top 5 Majors for International Students from Fall 2002 to Fall 2009

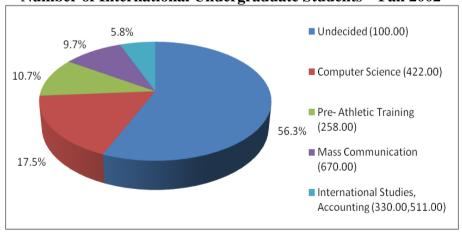
2.5.1 Fall 2002

#	Major	Number of International
		Graduate Students
1	Computer Science (422.00)	143
2	Business Administration (550.00)	34
3	Accounting (555.00)	17
4	Business Other (551.00)	9
5	Geography, Software Engineering	6
	(317.00,423.00)	

Number of International Graduate Students - Fall 2002



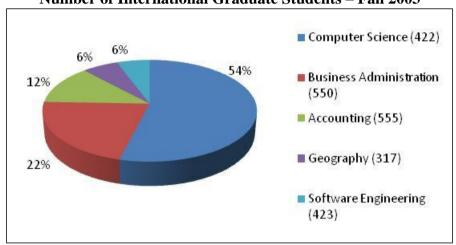
#	Major	Number of International
		Undergraduate Students
1	Undecided (100.00)	30
2	Computer Science (422.00)	15
3	Computer Information Systems (521.00)	9
4	Pre-Athletic Training, Pre-Management	7
	(258.99,517.99)	
5	Exercise and Sports Science (257.10)	6



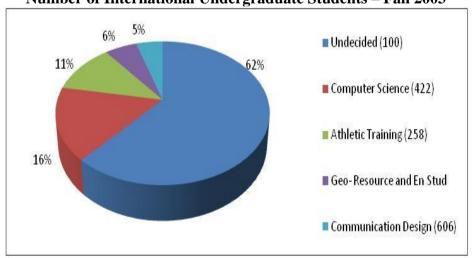
2.5.2 Fall 2003

#	Major	Number of International Graduate
		Students
1	Computer Science (422)	95
2	Business Administration (550)	38
3	Accounting (555)	22
4	Geography (317)	11
5	Software Engineering (423)	10

Number of International Graduate Students – Fall 2003



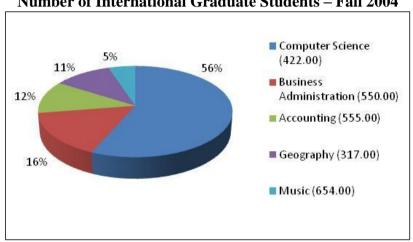
#	Major	Number of International Undergraduate Students
1	Undecided (100)	64
2	Computer Science (422)	17
3	Athletic Training (258)	12
4	Geo- Resource and En Stud, Management,	6
	Computer Information Systems, Mass	
	Communications (315,517,521,670)	
5	Communication Design (606)	5



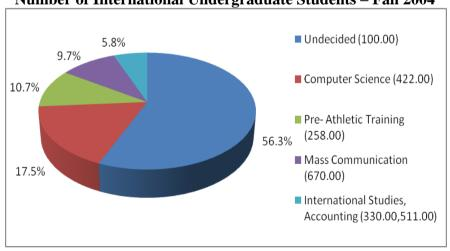
Fall 2004

#	Major	Number of International Graduate Students
1	Computer Science (422.00)	78
2	Business Administration (550.00)	22
3	Accounting (555.00)	16
4	Geography (317.00)	15
5	Music (654.00)	7

Number of International Graduate Students - Fall 2004



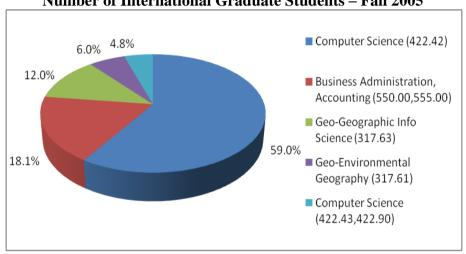
#	Major	Number of International
		Undergraduate Students
1	Undecided (100.00)	58
2	Computer Science (422.00)	18
3	Pre- Athletic Training (258.00)	11
4	Mass Communication (670.00)	10
5	International Studies, Accounting	6
	(330.00,511.00)	



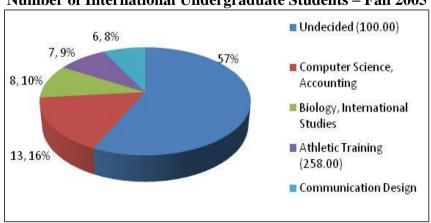
2.5.3 Fall 2005

#	Major	Number of International Graduate Students
1	Computer Science (422.42)	49
2	Business Administration, Accounting	15
	(550.00,555.00)	
3	Geo-Geographic Info Science (317.63)	10
4	Geo-Environmental Geography	5
	(317.61)	
5	Computer Science (422.43,422.90)	4

Number of International Graduate Students – Fall 2005



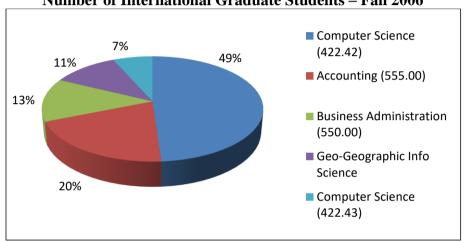
#	Major	Number of International
		Undergraduate Students
1	Undecided (100.00)	45
2	Computer Science, Accounting	13
3	Biology, International Studies	8
4	Athletic Training (258.00)	7
5	Communication Design, Exercise &	6
	Sports Science, Management,	
	Undecided Professional	



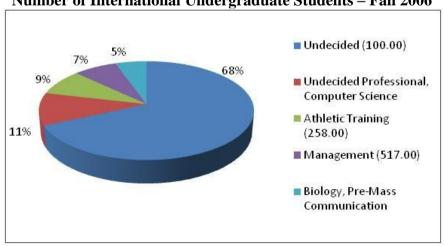
2.5.4 Fall 2006

#	Major	Number of International Graduate Students
1	Computer Science (422.42)	44
2	Accounting (555.00)	18
3	Business Administration (550.00)	12
4	Geo-Geographic Info Science	10
5	Computer Science (422.43)	6

Number of International Graduate Students - Fall 2006



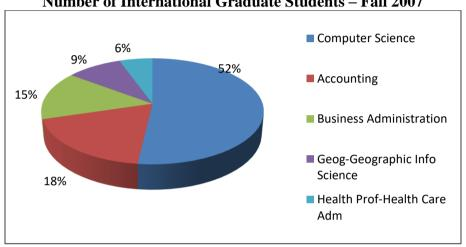
#	Major	Number of International
		Undergraduate Students
1	Undecided (100.00)	64
2	Undecided Professional, Computer	10
	Science	
3	Athletic Training (258.00)	8
4	Management (517.00)	7
5	Biology, Pre-Mass Communication	5



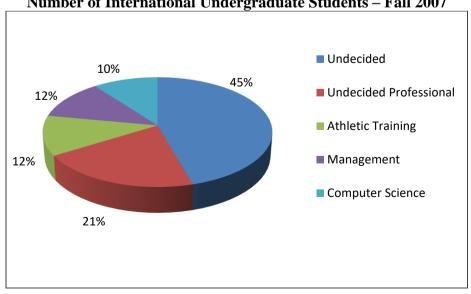
2.5.5 Fall 2007

#	Major	Number of International
		Graduate Students
1	Computer Science	56
2	Accounting	20
3	Business Administration	16
4	Geog-Geographic Info Science	10
5	Health Prof-Health Care Adm	6





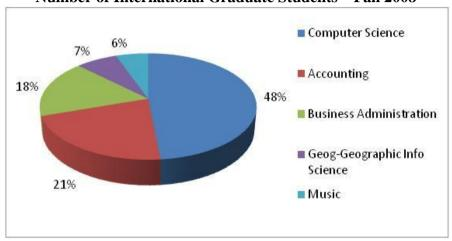
#	Major	Number of International
		Undergraduate Students
1	Undecided	31
2	Undecided Professional	14
3	Athletic Training	8
4	Management	8
5	Computer Science	7



2.5.6 Fall 2008

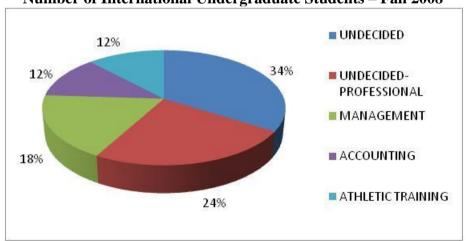
#	Major	Number of International		
		Graduate Students		
1	Computer Science	61		
2	Accounting	27		
3	Business Administration	22		
4	Geog-Geographic Info Science	9		
5	Music	7		

Number of International Graduate Students - Fall 2008



#	Major	Number of International
		Undergraduate Students
1	Undecided	17
2	Undecided Professional	12
3	Management	9
4	Accounting	6
5	Athletic Training	6

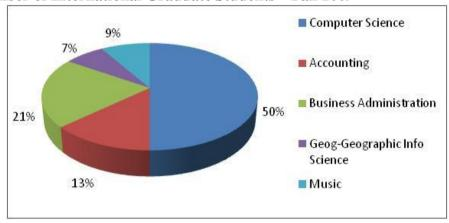
Number of International Undergraduate Students – Fall 2008



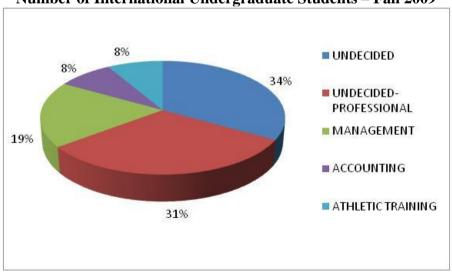
Fall 2009

#	Major	Number of International
		Graduate Students
1	Computer Science	64
2	Accounting	17
3	Business Administration	27
4	Geog-Geographic Info Science	9
5	Music	11

Number of International Graduate Students - Fall 2009



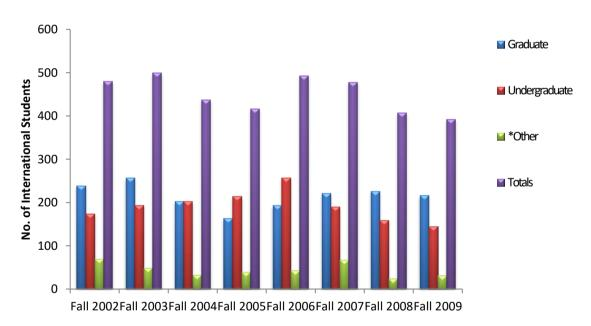
#	Major	Number of International		
		Undergraduate Students		
1	Undecided	16		
2	Undecided Professional	15		
3	Management	10		
4	Accounting	6		
5	Athletic Training	6		



2.6 International Students statistics from Fall 2002 through Fall 2009

Semester	Graduate	Undergraduate	*Other	Totals		
Fall 2002	238	173	69	480		
Fall 2003	257	193	49	499		
Fall 2004	202	202	33	437		
Fall 2005	163	214	39	416		
Fall 2006	193	257	43	493		
Fall 2007	221	190	67	478		
Fall 2008	226	159	24	407		
Fall 2009	216	145	31	392		
*Others include Post Graduate and intensive English students.						

International Student Statistics from Fall 2002 through Fall 2009



^{*}Years 2007 and 2008 include OPT students.

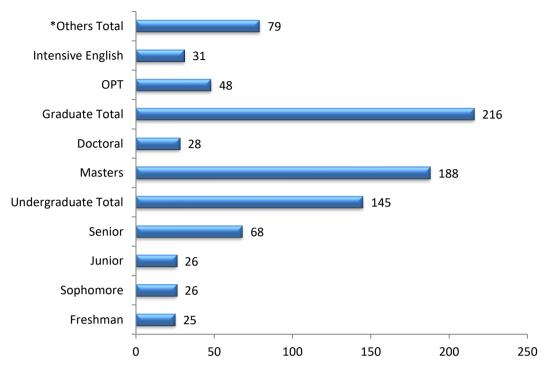
^{*}Others include intensive English students.

2.7 List of Top 10 Countries by Numbers of Students from Fall 2002 through Fall 2009

	List of Top 10 Countries from Fall 2002 – Fall 2005						
Lis	-						
t	Fall 2002	Fall 2003	Fall 2004	Fall 2005			
1	Japan	Japan	Japan	Japan			
2	China	India	India	India			
3	India	China	China	China			
4	Taiwan	Taiwan	S. Korea	Taiwan			
5	S. Korea	S. Korea	Mexico/Taiwan	Mexico			
6	Bangladesh	Mexico	Bangladesh	S. Korea			
7	Pakistan/Thailand	Bangladesh	Indonesia	Bangladesh/Indone sia			
8	Mexico	Morocco/Indones ia	Canada	Pakistan			
9	Canada	Pakistan	Russia	Morocco/Brazil			
10	Colombia/Hong Kong/Venezuela	Thailand	Morocco/Hong Kong	Canada			

	List of Top 10 Countries from Fall 2005 – Fall 2009					
Lis t	Fall 2006	Fall 2007	Fall 2008	Fall 2009		
1	Japan	India	India	India		
2	India	Japan	Japan	Japan		
3	China	China	China	China		
4	Korea	Korea	S. Korea	S. Korea		
5	Mexico	Mexico	Mexico	Mexico		
6	Taiwan	Indonesia	Taiwan	Nepal		
7	Indonesia	Taiwan	Nepal	Indonesia		
8	Canada	Pakistan	Indonesia	Pakistan		
9	Bangladesh	Canada	Pakistan	Columbia		
10	Pakistan	Bangladesh	Brazil	Taiwan		

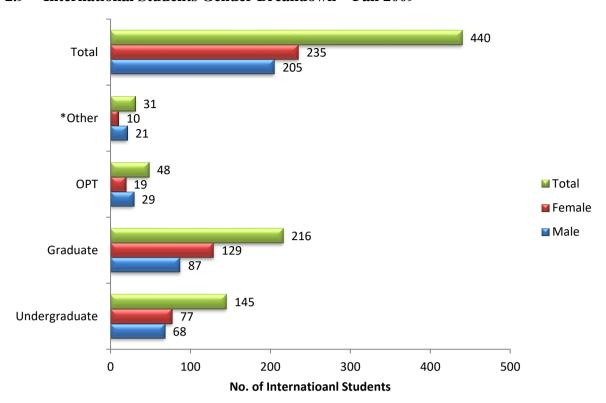
2.8 International Students Statistics Based on Academic Classification - Fall 2009



^{*}Others include Post Graduate and Intensive English students.

International Students Academic Classifications				
Bachelors	Number of students			
Freshman	25			
Sophomore	26			
Junior	26			
Senior	68			
Undergraduate Total 145				
Graduate	Number of students			
Masters	188			
Ooctoral	28			
Graduate Total	216			
Other	Number of students			
OPT	48			
ntensive English	31			
mitement anglish				

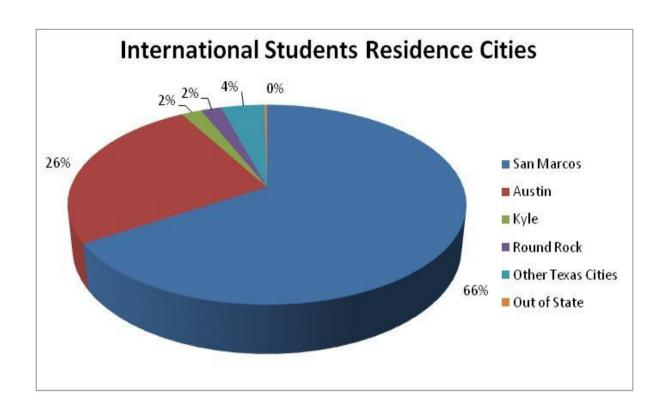
2.9 International Students Gender Breakdown - Fall 2009



International Student Gender Breakdown – Fall 2009						
Gender	Undergraduate	Graduate	OPT	Other*	Total**	
Male	68	87	29	21	205	
Female	77	129	19	10	235	
Total	145	216	48	31	440	

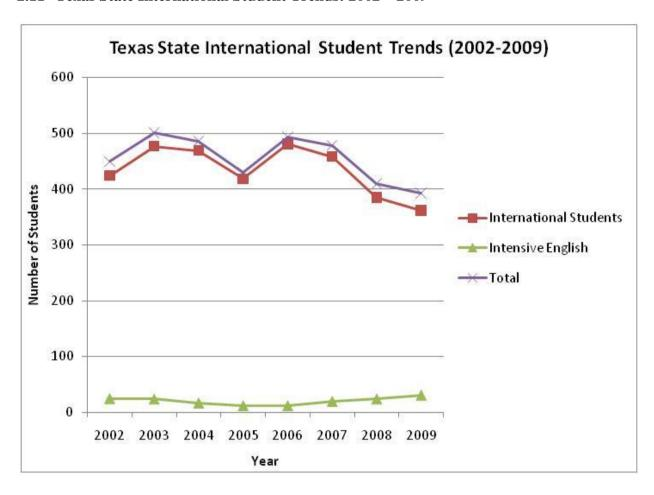
^{*}Others include intensive English students.
**Total includes OPT students

2.10 International Students Residence Statistics - Fall 2009



Residence City	Number of Students
San Marcos	257
Austin	103
Kyle	8
Round Rock	8
Other Texas Cities	15
Out of State	1
Total	392

2.11 Texas State International Student Trends: 2002 – 2009



Fall	International Students	*Intensive English (TSIE)	*Total	Comparison [%]
2002	424	25	449	
2003	477	24	501	+52[11.58%]
2004	469	17	486	-15[- 2 .99%]
2005	418	12	430	-56[-11.52%]
2006	481	12	493	+63[14.65%]
2007	431	20	451	-42[- <mark>8.51</mark> %]
2008	385	24	409	-42[-9.31%]
2009	361	31	392	-17[-4.34%]

Totals for Intensive English vary between the first and second halves of each semester. Therefore, these numbers will vary depending on when data were obtained.